# Senvelgo How to manage your cat's diabetes



# DIABETES


# AND YOUR CAT

Your cat has been diagnosed with diabetes. It can feel like a worrying time but you are not alone.

Around 1 in every 200 cats is affected by diabetes,<sup>1,2</sup> but the good news is that diabetes is manageable. Even better news is that recent innovations have made treatment easy and convenient for cats and cat owners.

This booklet will help to answer many of the questions you may have so you can treat your cat successfully with Senvelgo°.





### What you need to know about diabetes in cats

Diabetes mellitus (or simply 'diabetes'), occurs when a cat has insufficient levels of, or an abnormal response to insulin. This leads to high levels of sugar (glucose) in the blood which leads to the symptoms that you may have noticed.

#### What does diabetes do to cats?

Initial symptoms of diabetes can include increased urination, thirst and weight loss despite having an increased appetite.

Untreated, diabetes leads to dehydration, malnutrition, trouble walking, and sadly, it can even result in death.

The good news, however, is that diabetes is very treatable. As you will see, **Senvelgo®** offers a simple and convenient way to help you and your cat continue to live a happy life together.



### MANAGING YOUR

### **CAT'S HEALTH**

A consistent routine will go a long way in helping to manage your cat's diabetes. Try to keep a regular schedule for your cat, especially when it comes to:



### Senve Igo®

Give your cat Senvelgo® at approximately the same time every day, with or without food.



### **Vet visits**

As diabetes is a long term disease your cat will require regular check ups, especially the first two weeks after starting treatment. Your vet will advise you regarding your next appointment.



### **Healthy diet**

What your cat eats is very important. Discuss your cat's diet with your vet to determine what kind of food is best.





## Activity & play

Staying fit and maintaining a healthy weight will help to keep your cat's diabetes under control - regular activity can make a real difference. Like feeding, activity should be comparable from day to day. It's often not easy to get your cat to exercise but your vet can give you some tips on how to get your cat active and what level is appropriate.

A healthy lifestyle and consistent care - alongside Senvelgo° - are key to helping diabetic cats enjoy an improved quality of life.

# A SIMPLE SOLUTION

To manage your cat's diabetes, your vet has prescribed Senvelgo® - an easy to give, once daily, oral solution you can put onto your cat's food or directly into their mouth.





### **HOW TO GIVE**

# SENVELGO®

### It's as simple as...

- Push down and turn the cap to unscrew. Insert the Senvelgo® syringe into the bottle.
  - Turn the bottle and syringe upside down. Pull the plunger back until you reach the dosage prescribed by your vet.





- **3** Wipe the syringe clean after use but please do not wash it with water.
- X

4 Wash hands after use.





For a step-by-step video showing how to give Senvelgo\*, scan the code or visit senvelgo.pet



### **SIMPLE**

# **BODYWEIGHT DOSING**

Your vet will prescribe the appropriate dose for your cat.

Tick the appropriate daily dosage

9 kg

8.5 kg 8 kg 7.5 kg 7 kg 6.5 kg 6 kg 5.5 kg 5 kg 4.5 kg 4 kg 3.5 kg 3 kg 2.5 kg 2 kg 1.5 kg 1 kg

1<sub>kg</sub>

Syringe not drawn to scale

# BEGINNING TREATMENT

Senvelgo® is designed to be a simple and routine part of your day. In addition to treating your cat with Senvelgo®, it is also important to keep a close eye on their general health by watching out for any symptoms which could indicate problems, as well as routine monitoring as advised by your vet.

### Understanding diabetic ketoacidosis

Unfortunately, some diabetic cats can develop something called diabetic ketoacidosis (DKA), which can be a severe and potentially life-threatening condition. All diabetic patients, including cats, are at risk of experiencing DKA, irrespective of the medication they are receiving. But the good news is that it can be monitored for by checking for the presence of ketones - either in your cat's urine or via a blood sample.



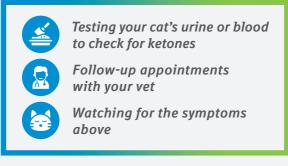
Always follow the advice of your vet. Please let them know if you have any questions about your cat's health.

### DKA - symptoms to watch for

The following symptoms may indicate your cat has DKA. If you notice any of these symptoms in your cat, contact your vet immediately.



Your vet will give you specific instructions on how to monitor for DKA after you've administered your first dose of Senvelgo®. Monitoring during the first two weeks is especially important and includes:



# Fill in the table on the next page to help monitor your cat for DKA.

Fortunately, DKA is a treatable condition, especially when caught early, and whilst it is important for you to know about it and monitor for it, most diabetic cats will live the rest of their life without having an episode of DKA.

### **MONITORING**

# YOUR CAT'S DIABETES


Your cat's name

Data		C	@
vate c	) Startii	ng Senvei	go

Please check your cat's urine for ketones or ideally revisit the clinic for a blood test every \_\_\_\_\_ days for the first two weeks.

Date	Ketones present?		Does your cat seem well?*	
	Yes	No	Yes	No O
	Yes	No	Yes	No O
	Yes	No	Yes	No O
	Yes	No	Yes	No O
	Yes	No	Yes	No O
	Yes	No	Yes	No O
	Yes	No	Yes	No O
	Yes	No	Yes	No O
	Yes	No	Yes	No O
	Yes	No	Yes	No O
	Yes	No	Yes	No O
	Yes	No	Yes	No O
	Yes	No	Yes	No O
	Yes	No	Yes	No

<sup>\*</sup>If your cat is well they should be interacting normally, eating, drinking and not vomiting, losing weight unexpectedly or sleeping more than usual.



### **RE-ORDERING**

# YOUR SENVELGO®

### Your cat's body weight

### Date to re-order Senvelgo®

We recommend ordering your next bottle at least a week before it's due to run out.



#### Senvelgo® 30 ml bottle

Body weight of cat (kg)	Approx. Days	Approx. Months
2.5	180	6.0
3	150	5.0
3.5	129	4.3
4	113	3.8
4.5	100	3.3
5	90	3.0
5.5	82	2.7
6	<b>75</b>	2.5
6.5	69	2.3
7	64	2.1
7.5	60	2.0
8	56	1.9
8.5	53	1.8
9	50	1.7
9.5	47	1.6
10	45	1.5

## **YOUR**

# NOTES/INSTRUCTIONS



# Want more tips on managing your cat's diabetes with Senvelgo®?

Scan the code or visit **senvelgo.pet** to watch a video on how to give Senvelgo® and access further information



- McCann, T., et al. (2007) Feline diabetes mellitus in the UK: the prevalence within an insured cat population and a questionnaire-based putative risk factor analysis.
   Feline Med Surg 9, 289-9.
- O'Neill, D., et al. (2016) Epidemiology of Diabetes Mellitus among 193,435 Cats Attending Primary-Care Veterinary Practices in England. ) Vet Intern Med 30, 964-72.
- 3. Niessen, S. J. M. et al. (2022) Once daily oral therapy for feline diabetes mellitus: evaluation of SGLT-2 inhibitor velagliflozin as stand-alone therapy compared to insulin injection therapy in diabetic cats. Journal of Veterinary Internal Medicine 36, 2512–2513.

Senvelgo\* contains velagliflozin (sodium-glucose co-transporter 2 [SGLT-2] inhibitor). UK(NI): POM-V IE: POM. Advice should be sought from the prescriber. Further information available in the SPC or from Boehringer Ingelheim Animal Health UK Ltd., RG12 8YS, UK. UK(NI) Tel: 01344 746957, IE Tel: 01 291 3985. Email: vetenquiries@boehringer-ingelheim.com. Senvelgo\* is a registered trademark of Boehringer Ingelheim Vetmedica GmbH, used under licence. @2024 Boehringer Ingelheim Animal Health UK Ltd. All rights reserved. Date of preparation: Mar 2024. UI-PET-0034-2024. Use Medicines Responsibly.

